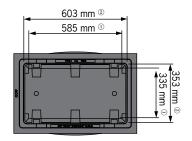
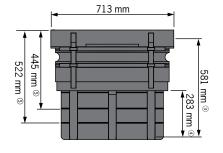
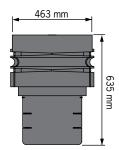
Type 5 polyethylene cable pit

Cable pit







- Key

 ① Clear working dimension at pit base
 ② Clear working dimension at pit opening
 ③ Clear working dimension beneath rebate
 ④ Clear working dimension beneath riser cut off point
 ⑤ Height above retrorib

Type 5 polyethylene cable pit

Cable pit and riser

| Description | Part No | Depth mm | Weight kg |
|---|------------|-------------|--------------|
| Type 5 polyethylene pit (retroribs side only) | 76042 | 635 | 10.0 |
| Type 5 polyethylene pit (retroribs full) | 7604299 | 635 | 10.0 |

Compatible lids and access covers

| Description | Part | Weight kg | |
|--|-------|--------------------|-------|
| | No | cover ² | total |
| Cement concrete lid (AS 3996 Cl A) - Blank 13 | 76049 | 28 | 28 |
| Cement concrete lid (AS 3996 Cl A) - Communications 13 | 76073 | 28 | 28 |
| Cement concrete lid (AS 3996 Cl A) - Electricity 13 | 76080 | 28 | 28 |
| Steel lid (AS 3996 CI B) 14 | 70520 | 11 | 11 |
| Steel PowerLok lid (AS 3996 CI B) 14 | 70530 | 15 | 15 |
| Steel Urbanfil recessed cover (AS 3996 CI B) ¹ | 80450 | 11 | 16 |
| Steel Pavermate recessed cover (AS 3996 CI B) ¹ | 80451 | 11 | 17 |
| Ductile iron Rhinocast recessed cover (AS 3996 CI B) ¹ | 85037 | 28 | 49 |
| Ductile iron Rhinocast solid top cover (AS 3996 CI B) ¹ | 85236 | 28 | 47 |

- 1. Refer to ACO Cablemate literature for details
- 2. Lifting weight kg
- 3. Lid dimension: 648 x 398 x 50 (mm) 4. Lid dimension: 648 x 398 x 48 (mm)

Specifications

General

The cable pit shall be ACO Cablemate Type 5 with lid/access cover* (see below) as manufactured by ACO Pty Ltd. or equal approved.

Materials

The pit body shall be manufactured from polyethylene with:

Electrical resistivity $1 \times 10^{16} \Omega / sq$ Flexural strength: 15MPa 0.31% Water absorption Frost proof Salt proof Dilute acid and alkali resistant Surface burn characteristics of the material shall comply with UL 723 IP ratings up to IP4X (AS 60529) enclosure protection against ingress

Polyethylene moulded pits feature a ribbed construction for strength and durability. The nominal clear opening shall be 603mm x 353mm. Units shall be manufactured with a clear depth of 581mm.

Lid/Access cover

The pit shall be covered with a cement concrete lid*, steel lid*, Urbanfil/ Pavermate access cover*, Rhinocast access cover* - see table for compatible options.

Installation

The cable pit shall be installed in accordance with the manufacturer's installation instructions and recommendations.

* delete as applicable

ACO Pty Ltd Australia

Ph: 1300 765 226 www.acoaus.com.au



sales@acoaus.com.au